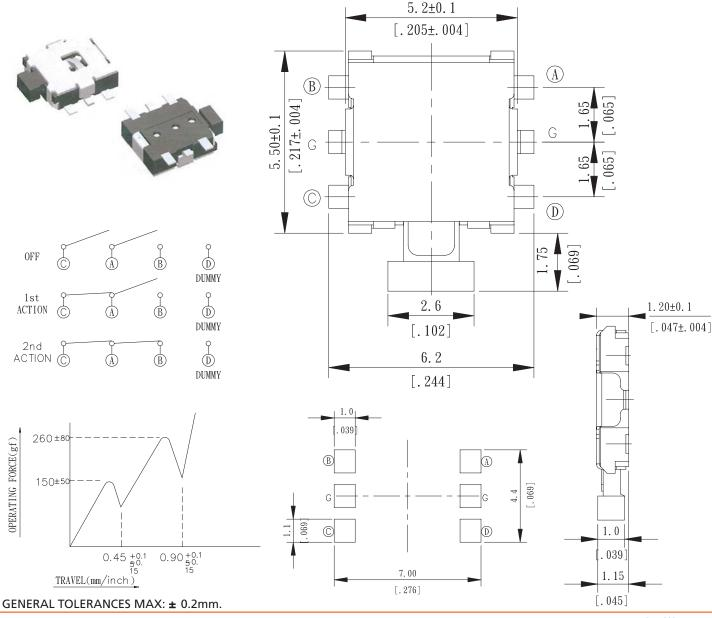
# **Multi-Direction Switches**

# **Right Angle Halogen-Free Double Action Switches**

**MB9** Series



### How to order:



- **TERMINALS:**
- **SMT Terminal Type**
- **PACKAGE:**
- TR Tape & Reel

- > General Tolerance: +/-0.2mm
- > Unit in mm and inch (bracketed)

### **SPECIFICATION:**

Br < 900 ppm Cl < 900 ppm Br+Cl < 1500 ppm

#### **MECHANICAL**

Mechanical Life: 100,000 cycles Operation Force:  $1^{st}$   $150 \pm 50gf$  $2^{nd}$   $260 \pm 80gf$ 

Stroke: 1st 0.45 ± 0.15 mm 2<sup>nd</sup> 0.90 ± 0.15mm

Operation Temperature Range: -25°C to +70°C

Storage Temperature Range: -30°C to +80°C

### **ELECTRICAL**

Electrical Life: 100,000 cycles Switching Rating: 50mA, 12VDC Contact Resistance:  $100m\Omega$  max.

Insulation Resistance:  $100m\Omega$  min. at 100VDC

Dielectric Strength: 250VAC/1 minute Contact Arrangement: 1 pole 2 throw

# **Multi-Direction Switches**

## **Right Angle Halogen-Free Double Action Switches**

**MB9 Series** 

### **MATERIAL**

Halogen-free materials.

Terminal: Brass, with Silver Plating

Base: High-Temp Thermoplastic LCP UL 94V-0

Color: Black

Stem: High-Temp Thermoplastic NYLON UL 94V-0

Color: Black

Supressor: Stainless Steel Spring: Stainless Steel

Tape: Kapton

Cover: Stainless Steel

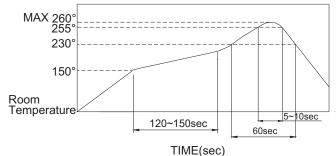
### **SOLDERING PROCESS**

#### **CLEANING:**

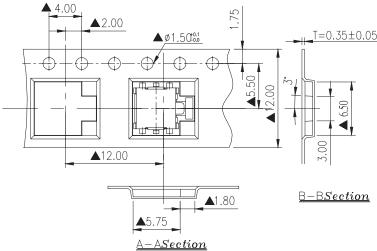
- 1. Only Tape sealed types apply to wash process.
- 2. Do not remove the tape before wash process.
- 3. After soldering process, do not continue the wash process immediately. Please wait for at least 3 minutes.
- 4. Apply alcoholic solvents as cleaning agent do not use other solvents of water.
- 5. Ultrasonic cleaning is not recommended.
- 6. The cleaning process per stage is max. 1 minute and the whole cleaning time are not to exceed 3 minutes.
- 7. Do not impose any external force on switch while washing.

Any flux enters the switch may fail the conductivity.

Reflow Temperature Profile: (reference)



### **PACKING**



Part Number	Number Per Tube	Number Per Reel
MP9	-	4000pcs./Reel

GENERAL TOLERANCES MAX: ± 0.1mm.